# Exercise:

- Conduct a survey as comprehensive as possible of at least 10 journals that publish astronomy- or astrophysics-related research results. Which of them have associated publications, e.g., letters or supplements?
- Select a handful of '**core**' journals (definition?), and summarize how often each journal publishes, in what language, by what publisher.
- Compare the 'style' of the core journals. Note the layout of the title, abstract, references, etc. (ApJ vs A&A)
- Zoom in to one journal and browse through one recent paper of your choice. What is it about? By whom?
- Identify one off-core journal. Does our library subscribe to it.
- What is the *Science Citation Index*? What is the *Impact Factor*? What is the *Open Access* policy? *PLOS One*?

# A sample paper in the Astrophysical Journal (ApJ)

THE ASTROPHYSICAL JOURNAL, 730:139 (14pp), 2011 April 1 © 2011. The American Astronomical Society. All rights reserved. Printed in the U.S.A.

doi:10.1088/0004-637X/730/2/139 Digital Object Identifier

#### GEOMETRIC AND DYNAMICAL MODELS OF REVERBERATION MAPPING DATA

ANNA PANCOAST, BRENDON J. BREWER, AND TOMMASO TREU<sup>1</sup> Department of Physics, University of California, Santa Barbara, CA 93106-9530, USA; pancoast@physics.ucsb.edu Received 2010 December 13; accepted 2011 January 27; published 2011 March 15

#### ABSTRACT

We present a general method to analyze reverberation (or echo) mapping data that simultaneously provides estimates for the black hole mass and for the geometry and dynamics of the broad-line region (BLR) in active galactic nuclei (AGNs). While previous methods yield a typical scale size of the BLR or a reconstruction of the transfer function, our method directly infers the spatial and velocity distribution of the BLR from the data, from which a transfer function can be easily derived. Previous echo mapping analysis requires an independent estimate of a scaling factor known as the virial coefficient to infer the mass of the black hole, but this is not needed in our more direct approach. We use the formalism of Bayesian probability theory and implement a Markov Chain Monte Carlo algorithm to obtain estimates and uncertainties for the parameters of our BLR models. Fitting of models to the data requires knowledge of the continuum flux at all times, not just the measured times. We use Gaussian Processes to interpolate and extrapolate the continuum light curve data in a fully consistent probabilistic manner, taking the associated errors into account. We illustrate our method using simple models of BLR geometry and dynamics and show that we can recover the parameter values of our test systems with realistic uncertainties that depend upon the variability of the AGN and the quality of the reverberation mapping observing campaign. With a geometry model we can recover the mean radius of the BLR to within  $\sim 0.1$  dex random uncertainty for simulated data with an integrated line flux uncertainty of 1.5%, while with a dynamical model we can recover the black hole mass and the mean radius to within  $\sim 0.05$  dex random uncertainty, for simulated data with a line profile average signal-to-noise ratio of 4 per spectral pixel. These uncertainties do not include modeling errors, which are likely to be present in the analysis of real data, and should therefore be considered as lower limits to the accuracy of the method.

Key words: galaxies: active - methods: data analysis - methods: statistical

iopscience.iop.org/journal/0004-637X ← 25  $\rightarrow$ C

Q Journals - Books Publishing Support Q Login -

#### THE ASTROPHYSICAL JOURNAL



#### **OPEN ACCESS**

The Astrophysical Journal is an open access journal devoted to recent developments, discoveries, and theories in astronomy and astrophysics. Publications in *ApJ* constitute significant new research that is directly relevant to astrophysical applications, whether based on observational results or on theoretical insights or modeling.

ISSN: 1538-4357

#### Remembering Judy Pipher (1940-2022)

GOLD OPEN ACCESS FROM 1 JANUARY 2022

#### Submit an article

Create or edit your corridor alerts 局 RSS What are corridors?

### 4.9

Impact factor

#### Most read

넙

Latest articles

#### **OPEN ACCESS**

Open all abstracts

w] X] P]

Extending a Physics-informed Machine-learning Network for Superresolution Studies

۲

V.

(2)

Current volume

Journal archive

Vol 964, 2024

Number 1, 2024 March 20

✓ Go

✓ Go



े 🛣

JOURNAL LINKS

#### Submit an article

About the journal

Author instructions

Editorial board

Copyright and permissions

Ethics policy

Article charges

Focus issues

Contact us

#### AAS PUBLICATIONS

The Astrophysical Journal

The Astronomical Journal

The Astrophysical Journal Letters

The Astrophysical Journal Supplement Series

📋 En 🗏 @ IE 🔳 🌣

Research Notes of the AAS

The Planetary Science Journal

#### Ð Х

完成更新 🚦

上午 08:55 2024/3/12 🔴 18℃ 晴 🛛 🔿 🖫 🕪 英 🥫



Mon. Not. R. Astron. Soc. 412, 13-25 (2011)

doi:10.1111/j.1365-2966.2010.17818.x

# **Protoplanetary disc evolution and dispersal: the implications of X-ray photoevaporation**

James E. Owen,<sup>1\*</sup> Barbara Ercolano<sup>2</sup> and Cathie J. Clarke<sup>1</sup>

<sup>1</sup>Institute of Astronomy, Madingley Road, Cambridge CB3 0HA <sup>2</sup>School of Physics, University of Exeter, Stocker Road, Exeter EX4 4QL

Accepted 2010 October 2. Received 2010 October 2; in original form 2010 August 6

# A sample paper in the Monthly Notices of the Royal Astronomical Society (MNRAS)

#### ABSTRACT

We explore the role of X-ray photoevaporation in the evolution and dispersal of viscously evolving T Tauri discs. We show that the X-ray photoevaporation wind rates scale linearly with X-ray luminosity, such that the observed range of X-ray luminosities for solar-type T Tauri stars  $(10^{28}-10^{31} \text{ erg s}^{-1})$  gives rise to vigorous disc winds with rates of the order of  $10^{-10}$  to  $10^{-7} \text{ M}_{\odot} \text{ yr}^{-1}$ . These mass-loss rates are comparable to typically observed T Tauri accretion rates, immediately demonstrating the relevance of X-ray photoevaporation to disc evolution. We use the wind solutions from radiation-hydrodynamic models, coupled to a viscous evolution model, to construct a population synthesis model so that we may study the physical properties of evolving discs and so-called 'transition discs'. Current observations of disc lifetimes and accretion rates can be matched by our model assuming a viscosity parameter  $\alpha = 2.5 \times 10^{-3}$ .

Our models confirm that X-rays play a dominant role in the evolution and dispersal of protoplanetary discs giving rise to the observed diverse population of inner-hole 'transition' sources which include those with massive outer discs, those with gas in their inner holes and those with detectable accretion signatures. To help understand the nature of observed transition discs we present a diagnostic diagram based on accretion rates versus inner-hole sizes that demonstrate that, contrary to recent claims, many of the observed accreting and non-accreting transition discs can easily be explained by X-ray photoevaporation. However, we draw attention to a smaller but still significant population of strongly accreting  $(\sim 10^{-8} \, M_{\odot} \, yr^{-1})$  transition discs with large inner holes (>20 au) that lie outside the predicted X-ray photoevaporation region, suggesting a different origin for their inner holes.

Finally, we confirm the conjecture of Drake et al. that accretion is suppressed by the Xrays through 'photoevaporation-starved accretion' and predict that this effect can give rise to a negative correlation between X-ray luminosity and accretion rate, as reported in the Orion data. We also demonstrate that our model can replicate the observed difference in X-ray properties between accreting and non-accreting T Tauri stars.

**Key words:** accretion, accretion discs – protoplanetary discs – circumstellar matter – stars: pre-main-sequence – X-rays: stars.

#### ABSTRACT

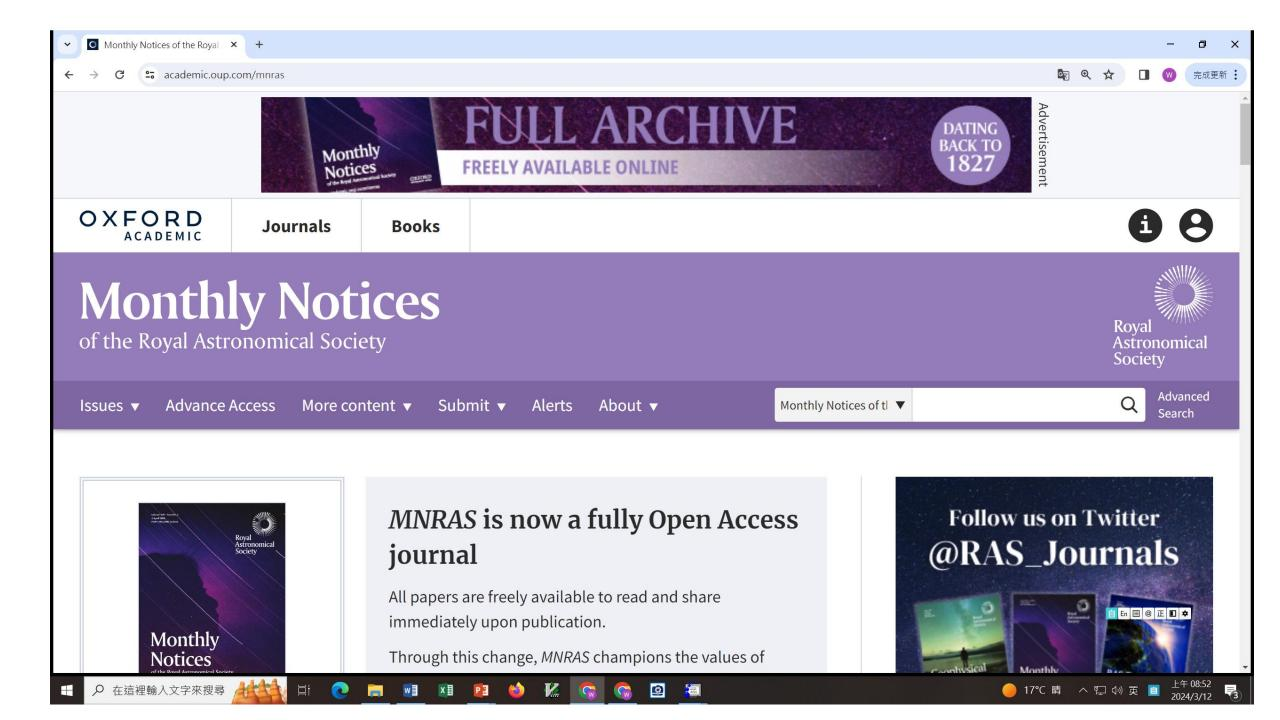
Jump to...

We explore the role of X-ray photoevaporation in the evolution and dispersal of viscously evolving T Tauri discs. We show that the X-ray photoevaporation wind rates scale linearly with X-ray luminosity, such that the observed range of X-ray luminosities for solar-type T Tauri stars  $(10^{28}-10^{31} \text{ erg s}^{-1})$  gives rise to vigorous disc winds with rates of the order of  $10^{-10}$  to  $10^{-7}$  M<sub> $\odot$ </sub> yr<sup>-1</sup>. These mass-loss rates are comparable to typically observed T Tauri accretion rates, immediately demonstrating the relevance of X-ray photoevaporation to disc evolution. We use the wind solutions from radiation-hydrodynamic models, coupled to a viscous evolution model, to construct a population synthesis model so that we may study the physical properties of evolving discs and so-called 'transition discs'. Current observations of disc lifetimes and accretion rates can be matched by our model assuming a viscosity parameter  $\alpha$ = 2.5 × 10<sup>-3</sup>.

Our models confirm that X-rays play a dominant role in the evolution and dispersal of protoplanetary discs giving rise to the observed diverse population of inner-hole 'transition' sources which include those with massive outer discs, those with gas in their inner holes and those with detectable accretion signatures. To help understand the nature of observed transition discs we present a diagnostic diagram based on accretion rates versus inner-hole sizes that demonstrate that, contrary to recent claims, many of the observed accreting and non-accreting transition discs can easily be explained by X-ray photoevaporation. However, we draw attention to a smaller but still significant population of strongly accreting ( $\sim 10^{-8} M_{\odot} \text{ yr}^{-1}$ ) transition discs with large inner holes (>20 au) that lie outside the predicted X-ray photoevaporation region, suggesting a different origin for their inner holes.

Finally, we confirm the conjecture of <u>Drake et al.</u> that accretion is suppressed by the X-rays through 'photoevaporation-starved accretion' and predict that this effect can give rise to a negative correlation between X-ray luminosity and accretion rate, as reported in the Orion data. We also demonstrate that our model can replicate the observed difference in X-ray properties between accreting and non-accreting T Tauri stars.

R	REFERENCES	Jump to
	Albacete Colombo J. F., Flaccomio E., Micela G., Sciortino S., Damiani F., 2007, A&A, <b>464</b> , 211 CrossRef, Web of Science® Times Cited: 23	
	Alexander R. D., Armitage P. J., 2007, <i>MNRAS</i> , <b>375</b> , 500            Image: Abstract         Full Article (HTML)         PDF(883K)         References	
	Alexander R. D., Armitage P. J., 2009, <i>ApJ</i> , <b>704</b> , 989 CrossRef, Web of Science® Times Cited: 3	A sample online
	Alexander R. D., Clarke C. J., Pringle J. E., 2004, <i>MNRAS</i> , <b>354</b> , 71	<b>HTML version</b>
	Alexander R. D., Clarke C. J., Pringle J. E., 2006a, <i>MNRAS</i> , <b>369</b> , 216	
	Alexander R. D., Clarke C. J., Pringle J. E., 2006b, MNRAS, <b>369</b> , 229           Mile         Abstract         Full Article (HTML)         PDF(601K)         References	
	Andrews S. M., Williams J. P., 2005, <i>ApJ</i> , <b>631</b> , 1134 <u>CrossRef</u> , <u>ChemPort</u> , <u>Web of Science® Times Cited: 180</u>	
	Andrews S. M., Wilner D. J., Hughes A. M., Qi C., Dullemond C. P., 2010, <i>ApJ</i> , <b>723</b> , 1241 <u>CrossRef</u> , <u>ChemPort</u> , <u>Web of Science®</u>	
	Armitage P. J., Hansen B. M. S., 1999, <i>Nat</i> , <b>402</b> , 633 <u>CrossRef</u> , <u>ChemPort</u> , <u>Web of Science® Times Cited: 27</u>	
	Armitage P. J., Clarke C. J., Palla F., 2003, <i>MNRAS</i> , <b>342</b> , 1139	
-	Asplund M., Grevesse N., Sauval A. J., 2005, in BarnesT. G., III, BashF. N., eds, ASP Conf. Ser. Vo Nucleosynthesis in honor of David L. Lambert. Astron. Soc. Pac., San Francisco , p. 25	ol. 336, Cosmic Abundances as Records of Stellar Evolution and





🔄 Q 🕁

# Monthly Notices Letters of the Royal Astronomical Society Letters Issues Advance articles More Content Submit Alerts About About About About Accessed Advanced Search Advanced Search Advanced Search Advanced Search Advanced Search Advanced Search Advanced Search



**Latest Issue** Volume 529, Issue 1 March 2024

在這裡輸入文字來搜尋

## *MNRAS Letters* is now a fully Open Access journal

All papers are freely available to read and share immediately upon publication.

Z

Through this change, *MNRAS Letters* champions the values of transparency, inclusivity, and worldwide accessibility of the research it publishes.

۲

Learn more

Monthly Notices of the Royal Astronomical Society

## Now fully Open Access

#### Discover more

Advertisement

😑 En 🗏 @ IE 🔳 🗢

Impact Factor



# A sample paper in the Astronomy and Astrophysics (A&A)

A&A 527, A97 (2011) DOI: 10.1051/0004-6361/201015935 © ESO 2011 Astronomy Astrophysics

#### A parsec-scale outflow from the luminous YSO IRAS 17527-2439

W. P. Varricatt

Joint Astronomy Centre, 660 N. Aohoku Pl., Hilo, HI-96720, USA e-mail: w.varricatt@jach.hawaii.edu

Received 15 October 2010 / Accepted 17 December 2010

#### ABSTRACT

Aims. We seek to understand the way massive stars form. The case of a luminous YSO IRAS 17527-2439 is studied in the infrared. Methods. Imaging observations of IRAS 17527-2439 are obtained in the near-IR JHK photometric bands and in a narrow-band filter centred at the wavelength of the H<sub>2</sub> 1-0S(1) line. The continuum-subtracted H<sub>2</sub> image is used to identify outflows. The data obtained in this study are used in conjunction with Spitzer, AKARI, and IRAS data. The YSO driving the outflow is identified in the Spitzer images. The spectral energy distribution (SED) of the YSO is studied using available radiative transfer models. Results. A parsec-scale bipolar outflow is discovered in our H<sub>2</sub> line image, which is supported by the detection in the archival Spitzer images. The H<sub>2</sub> image exhibits signs of precession of the main jet and shows tentative evidence for a second outflow. These suggest the

images. The H<sub>2</sub> image exhibits signs of precession of the main jet and shows tentative evidence for a second outflow. These suggest the possibility of a companion to the outflow source. There is a strong component of continuum emission in the direction of the outflow, which supports the idea that the outflow cavity provides a path for radiation to escape, thereby reducing the radiation pressure on the accreted matter. The bulk of the emission observed close to the outflow in the WFCAM and *Spitzer* bands is rotated counter clockwise with respect to the outflow traced in H<sub>2</sub>, which may be due to precession. A model fit to the SED of the central source tells us that the YSO has a mass of 12.23  $M_{\odot}$  and that it is in an early stage of evolution.

Key words. stars: formation - stars: pre-main sequence - ISM: jets and outflows - stars: protostars - circumstellar matter

# 100% cut and paste

## The same ...

A&A 527, A97 (2011) DOI: 10.1051/0004-6361/201015935 © ESO 2011



### A parsec-scale outflow from the luminous YSO IRAS 17527-2439

W. P. Varricatt

Joint Astronomy Centre, 660 N. Aohoku Pl., Hilo, HI-96720, USA e-mail: w.varricatt@jach.hawaii.edu

Received 15 October 2010 / Accepted 17 December 2010

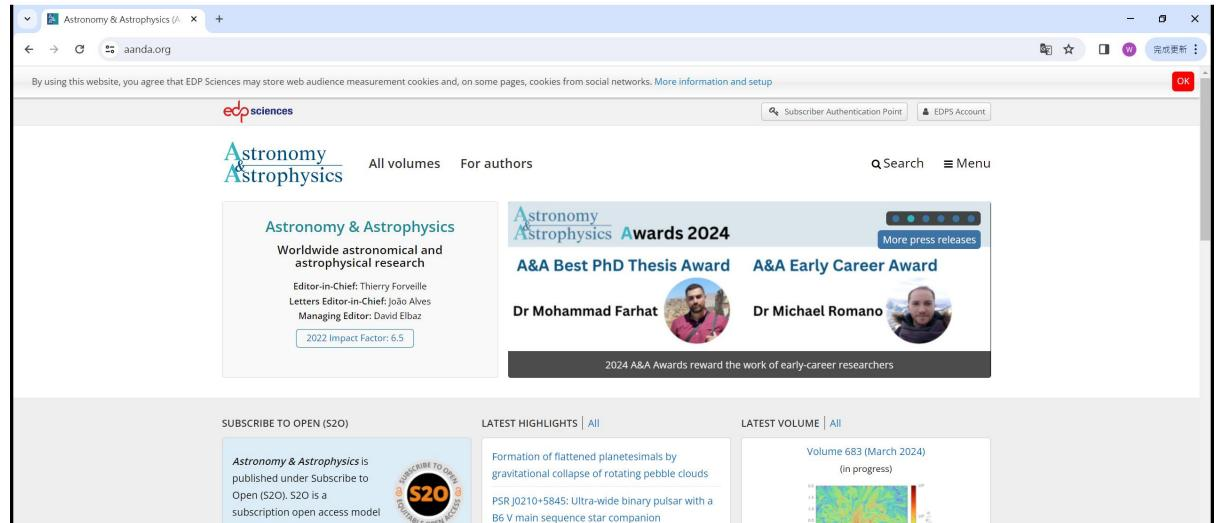
#### ABSTRACT

 $\rightarrow$  Aims. We seek to understand the way massive stars form. The case of a luminous YSO IRAS 17527-2439 is studied in the infrared.  $\rightarrow$  Methods. Imaging observations of IRAS 17527-2439 are obtained in the near-IR JHK photometric bands and in a narrow-band filter centred at the wavelength of the H<sub>2</sub> 1-0S(1) line. The continuum-subtracted H<sub>2</sub> image is used to identify outflows. The data obtained in this study are used in conjunction with Spitzer, AKARI, and IRAS data. The YSO driving the outflow is identified in the Spitzer images. The spectral energy distribution (SED) of the YSO is studied using available radiative transfer models.

*Results.* A parsec-scale bipolar outflow is discovered in our  $H_2$  line image, which is supported by the detection in the archival *Spitzer* images. The  $H_2$  image exhibits signs of precession of the main jet and shows tentative evidence for a second outflow. These suggest the possibility of a companion to the outflow source. There is a strong component of continuum emission in the direction of the outflow, which supports the idea that the outflow cavity provides a path for radiation to escape, thereby reducing the radiation pressure on the accreted matter. The bulk of the emission observed close to the outflow in the WFCAM and *Spitzer* bands is rotated counter clockwise with respect to the outflow traced in  $H_2$ , which may be due to precession. A model fit to the SED of the central source tells us that the YSO has a mass of 12.23  $M_{\odot}$  and that it is in an early stage of evolution.

Key words. stars: formation - stars: pre-main sequence - ISM: jets and outflows - stars: protostars - circumstellar matter

## 400% cut, paste, then shrink

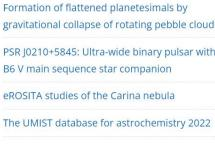


that relies on library contributions to make content open access for the benefit of the research community. The open access status of the journal is reviewed every year. More information is available here. To discuss or join the program, please contact us.

w

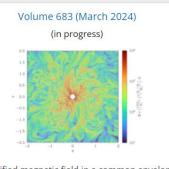
хI

P 🗎



۲

K



Amplified magnetic field in a common envelope (Gagnier, D., & Pejcha, O., 2024, A&A, 683, A4)

📋 En 🗏 @ IE 🗉 🌣

ASTRONOMY & ASTROPHYSICS SUPPLEMENT SERIES

Astron. Astrophys. Suppl. Ser. 76, 411-425 (1988)

# Tables of evolutionary star models from 0.85 to 120 $M_{\odot}$ with overshooting and mass loss

A. Maeder and G. Meynet

Geneva Observatory, CH-1290 Sauverny, Switzerland

Received June 16, accepted July 19, 1988

Summary. — The tables of evolutionary star models for Pop I composition in the 0.85 to 120  $M_{\odot}$  range with overshooting and mass loss are presented. Most of the tracks are described by about 40 points, at well chosen corresponding evolutionary stages in order to allow the computations of accurate isochrones.

Key words: stars: evolution of — stars: Hertzsprung — Russell diagram — stars: structure of.

在這裡輸入文字來搜尋

Ω

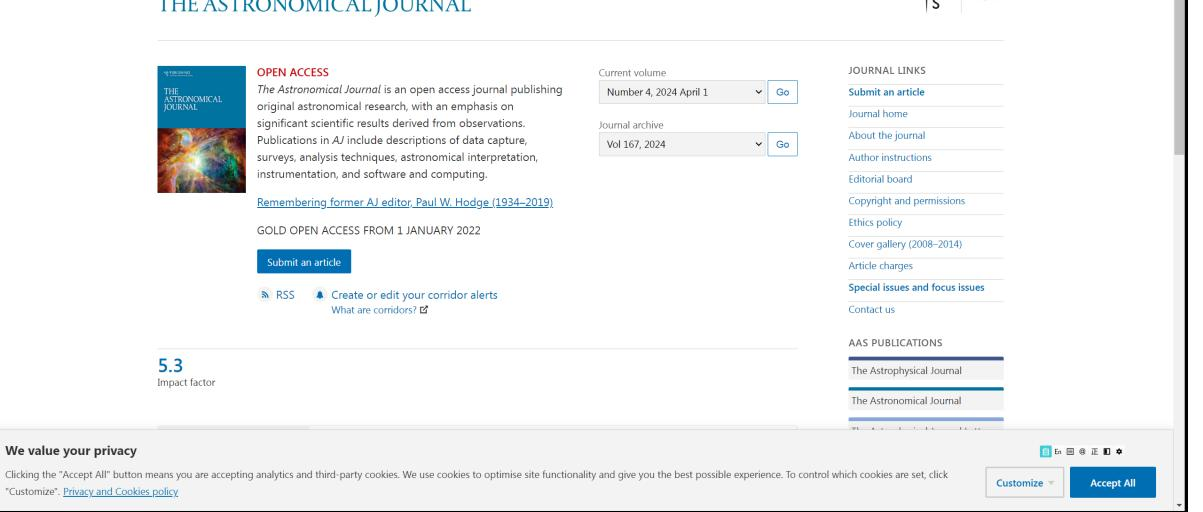
←  $\rightarrow$ C

Q Journals - Books Publishing Support Q Login -

#### THE ASTRONOMICAL JOURNAL

2

🥅 🕅 XI 📴 🝅



🙆 🔚

完成更新 🚦

জিন্ন 📩

🛑 18℃ 晴 🛛 ヘ 🖫 🖤 英 📋

2024/3/12

IOP

RAA 2019 Vol. 19 No. 9, 136(10pp) doi: 10.1088/1674–4527/19/9/136
© 2019 National Astronomical Observatories, CAS and IOP Publishing Ltd. http://www.raa-journal.org http://iopscience.iop.org/raa

 $egin{aligned} Research in \ Astronomy and \ Astrophysics \end{aligned}$ 

# Triple Range Imager and POLarimeter (TRIPOL) — a compact and economical optical imaging polarimeter for small telescopes

Shuji Sato<sup>1</sup>, Po Chieh Huang<sup>2</sup>, Wen Ping Chen<sup>2</sup>, Takahiro Zenno<sup>1</sup>, Chakali Eswaraiah<sup>2\*</sup>, Bo He Su<sup>2</sup>, Shinsuke Abe<sup>2\*\*</sup>, Daisuke Kinoshita<sup>2</sup> and Jia Wei Wang<sup>3</sup>

<sup>1</sup> Astrophysics Department, Nagoya University, Nagoya, 464–8602, Japan

<sup>2</sup> Graduate Institute of Astronomy, NCU, Taoyuan 32001; wchen@astro.ncu.edu.tw

<sup>3</sup> Department of Physics and Institute of Astronomy, NTHU, Hsinchu 30013

Received 2019 March 13; accepted 2019 April 23

Abstract We report the design concept and performance of a compact, lightweight and economical imaging polarimeter, the Triple Range Imager and POLarimeter (TRIPOL), capable of simultaneous optical imagery and polarimetry. TRIPOL splits the beam in wavelengths from 400 to 830 nm into g'-, r'- and i'-bands with two dichroic mirrors, and measures polarization with an achromatic half-waveplate and a wire grid polarizer. The simultaneity makes TRIPOL a useful tool for small telescopes for the photometry and polarimetry of time variable and wavelength dependent phenomena. TRIPOL is designed for a Cassegrain telescope with an aperture of  $\sim 1$  m. This paper presents the engineering considerations of TRIPOL and compares the expected with observed performance. Using the Lulin 1-m telescope and 100 seconds of integration, the limiting magnitudes are  $g' \sim 19.0$  mag,  $r' \sim 18.5$  mag and  $i' \sim 18.0$  mag with a signal-to-noise ratio of 10, in agreement with design expectation. The instrumental polarization is measured to be  $\sim 0.3\%$  in the three bands. Two applications, one to the star-forming cloud IC 5146 and the other to the young variable GM Cep, are presented as demonstrations.

**Key words:** instrumentation: photometers — instrumentation: polarimeters — techniques: photometric — techniques: polarimetric — methods: observational — ISM: magnetic fields

Serb. Astron. J. № 199 (2019), 39 - 53 DOI: https://doi.org/10.2298/SAJ1999039S

#### PHOTOMETRIC AND SPECTROSCOPIC STUDY OF FIVE PRE-MAIN SEQUENCE STARS IN THE VICINITY OF NGC 7129

E. H. Semkov<sup>1</sup>, S. I. Ibryamov<sup>2</sup> and S. P. Peneva<sup>1</sup>

<sup>1</sup>Institute of Astronomy and National Astronomical Observatory, Bulgarian Academy of Sciences, 72, Tsarigradsko Shose Blvd., 1784 Sofia, Bulgaria

 $E-mail: \ esemkov@astro.bas.bg, \ speneva@astro.bas.bg$ 

<sup>2</sup>Department of Physics and Astronomy, Faculty of Natural Sciences, University of Shumen, 115, Universitetska Str., 9712 Shumen, Bulgaria

E-mail: *sibryamov@shu.bg* 

(Received: September 24, 2019; Accepted: November 12, 2019)

SUMMARY: We present results from long-term optical photometric and spectroscopic observations of five pre-main sequence stars, located in the vicinity of the bright nebula NGC 7129. We obtained *UBVRI* photometric observations in the field centered on the star V391 Cep, north-west of the bright nebula NGC 7129. Our multicolor CCD observations spanned the period from February 1998 to November 2016. At the time of our photometric monitoring, a total of thirteen medium-resolution optical spectra of the stars were obtained. The results from our photometric study show that all stars exhibit strong variability in all optical passbands. Long-term light curves of the five stars indicate the typical classical T Tauri star variations in brightness with large amplitudes. We did not find any reliable periodicity in the brightness variations of all five stars. The results from spectral observations showed that all studied stars can be classified as classical T Tauri stars with rich emission line spectra and strong variability in profiles and intensity of emission lines.

Key words. stars: pre-main sequence – stars: variables: T Tauri, Herbig Ae/Be, UX Orionis – stars: individual: V391 Cep, 2MASS J21401174+6630198, 2MASS J21402277+6636312, 2MASS J21403852+6635017, 2MASS J21403576+6635000



# Luminosity-environment relation in the redshift region of $0.60 \le z \le 0.75$



#### Xin-Fa Deng

School of Science, Nanchang University, Jiangxi 330031, China

#### A R T I C L E I N F O

*Keywords:* Galaxy: fundamental parameters galaxies: statistics

#### ABSTRACT

In this work, I construct a LRG sample with the redshift of  $0.6 \le z \le 0.75$  from the Sloan Digital Sky Survey Data Release 15 (SDSS DR15), which contains 184172 CMASS LRGs and 27158 eBOSS LRGs and examine the environmental dependence of the u-, g-, r-, i- and z-band luminosities in this galaxy sample. I divide this LRG sample into subsamples with a redshift binning size of  $\Delta z = 0.01$ , and analyze the environmental dependence of all five band luminosities for these subsamples in each redshift bin. Overall, u-band luminosity is nearly independent of the local environment in all redshift bins. Though the environmental dependence of g-band luminosity is weak, a substantial luminosity-density correlation can be observed in some high redshift bins. The environmental dependence of r-, i- and z-band luminosities still is minimal in low redshift bins, like u- and g-band luminosities do. It is noteworthy that in high redshift bins, r-, i- and z-band luminosities have a strongly abnormal correlation with environments: luminous galaxies tend to reside in low density regions, while faint galaxies tend to reside in dense environments, like *u*-band luminosity in the apparent-magnitude limited Main galaxy sample does.

#### **OPEN ACCESS**



#### Lyman Continuum Emission Escaping from Luminous Green Pea Galaxies at z = 0.5

Matthew A. Malkan<sup>1</sup><sup>1</sup> and Brian K. Malkan<sup>2</sup>

<sup>1</sup> Department of Physics and Astronomy, UCLA, Los Angeles, CA 90095-1547, USA; malkan@astro.ucla.edu
 <sup>2</sup> Crespi Carmelite High School, 5031 Alonzo Ave., Encino, CA 91316-3611, USA
 *Received 2019 December 9; revised 2020 December 28; accepted 2020 December 29; published 2021 March 9*

#### Abstract

Compact starburst galaxies are thought to include many or most of the galaxies from which substantial Lyman continuum emission can escape into the intergalactic medium. Li & Malkan used Sloan Digital Sky Survey photometry to find a population of such starburst galaxies at  $z \sim 0.5$ . They were discovered by their extremely strong [O III]  $\lambda\lambda$ 4959+5007 emission lines, which produce a clearly detectable excess brightness in the *i* bandpass, compared with surrounding filters. We therefore used the Hubble Space Telescope (HST)/COS spectrograph to observe two of the newly discovered *i*-band excess galaxies around their Lyman limits. One has strongly detected continuum below its Lyman limit, corresponding to a relative escape fraction of ionizing photons of 20% ± 2%. The other, which is less compact in UV imaging, has a  $2\sigma$  upper limit to its Lyman escape fraction of <5%. Before the UV spectroscopy, the existing data could not distinguish these two galaxies. Although a sample of two is hardly sufficient for statistical analysis, it shows the possibility that some fraction of these strong [O III] emitters as a class have ionizing photons escaping. The differences might be determined by the luck of our particular viewing geometry. Obtaining the HST spectroscopy revealed that the Lyman-continuum-emitting galaxy differs in having no central absorption in its prominent Ly $\alpha$  emission-line profile. The other target, with no escaping Lyman continuum, shows the more common double-peaked Ly $\alpha$  emission.

*Unified Astronomy Thesaurus concepts:* Compact dwarf galaxies (281); Reionization (1383); Near ultraviolet astronomy (1094); Ultraviolet astronomy (1736); Emission line galaxies (459); Star formation (1569); Starburst galaxies (1570); O stars (1137); H II regions (694); Lyman-alpha galaxies (978); Primordial galaxies (1293); Galaxy evolution (594)

#### 1. Introduction—Finding the Population of Starburst Galaxies That Reionized the Universe

One of the most important events in the history of the universe was the cosmic reionization. But our understanding of it remains limited, because we do not know where and when higher redshifts (de Barros et al. 2016; Bian et al. 2017; Vanzella et al. 2018; Rivera-Thorsen et al. 2019). A recent spectroscopic survey of 124  $z \sim 3$  galaxies has detected 15 of them (weakly) below the Lyman limit, specifically those with the strongest Ly $\alpha$  emission lines (Steidel et al. 2018).

# UNIFIED ASTRONOMY THESAURUS

a community supported, open source project from the American Astronomical Society

# WELCOME TO THE UNIFIED ASTRONOMY THESAURUS!

## Current Release: Version 4.0.0 (12/18/2020)

The Unified Astronomy Thesaurus (UAT) is an open, interoperable and communitysupported thesaurus which unifies the existing divergent and isolated Astronomy & Astrophysics thesauri into a single high-quality, freely-available open thesaurus formalizing astronomical concepts and their inter-relationships. The UAT builds upon the existing IAU Thesaurus with major contributions from the Astronomy portions of the thesauri developed by the Institute of Physics Publishing and the American Institute of Physics. We expect that the Unified Astronomy Thesaurus will be further enhanced and updated through a collaborative effort involving broad community participation. While the AAS has assumed formal ownership of the UAT, the work will be available under a Creative Commons License, ensuring its widest use while protecting the intellectual property of the contributors. We envision that development and maintenance will be stewarded by a broad group of parties having a direct stake in it. This includes professional associations (IVOA, IAU), learned societies (AAS, RAS), publishers (IOP, AIP), librarians and other curators working for major astronomy institutes and data archives.

The main impetus behind the creation of a single thesaurus has been the wish to support semantic enrichment of the literature, but we expect that use of the UAT (along with other vocabularies and ontologies currently being developed in our community) will be much broader and will have a positive impact on the discovery of a wide range of astronomy resources, including data products and services.

# HIERARCHICAL BROWSE

#### **Unified Astronomy Thesaurus**

expand all | collapse all Astrophysical processes Cosmology Exoplanet astronomy Galactic and extragalactic astronomy High energy astrophysics Interdisciplinary astronomy Interstellar medium Observational astronomy Solar physics Solar system astronomy Stellar astronomy

Please click on a term in the hierarchy to the left to view its full record.

Attic       Tak       Tak <td< th=""><th><ul> <li>Window Window Win</li></ul></th><th><ul> <li>Witcher Burden Weiter, Witcher Mitter</li> <li>Witcher Burden Weiter, Witcher Sterne Burden Burde</li></ul></th><th>Control of the second second</th><th>1_02 0_00577007310310</th><th>1003-main ndf - Adobe Acrobat Pro</th><th></th><th></th><th></th><th></th><th></th><th></th></td<>	<ul> <li>Window Window Win</li></ul>	<ul> <li>Witcher Burden Weiter, Witcher Mitter</li> <li>Witcher Burden Weiter, Witcher Sterne Burden Burde</li></ul>	Control of the second	1_02 0_00577007310310	1003-main ndf - Adobe Acrobat Pro						
Action       Text       Text <td< th=""><th>Image: State Control       Image: State Control       <td< th=""><th>A standard   Control   Control <th><pre>     A transmission     A t</pre></th><th>7 Science Citation Index</th><th>(- Wikipe 🗙 🕂</th><th></th><th></th><th></th><th></th><th></th><th>— —</th></th></td<></th></td<>	Image: State Control       Image: State Control <td< th=""><th>A standard   Control   Control <th><pre>     A transmission     A t</pre></th><th>7 Science Citation Index</th><th>(- Wikipe 🗙 🕂</th><th></th><th></th><th></th><th></th><th></th><th>— —</th></th></td<>	A standard   Control   Control <th><pre>     A transmission     A t</pre></th> <th>7 Science Citation Index</th> <th>(- Wikipe 🗙 🕂</th> <th></th> <th></th> <th></th> <th></th> <th></th> <th>— —</th>	<pre>     A transmission     A t</pre>	7 Science Citation Index	(- Wikipe 🗙 🕂						— —
Image: State And State An	$ \frac{1}{1} \sum_{i=1}^{n} \sum_{i=1}$	$ \int dt $	And the class of the	→ C 🏦 en.v	wikipedia.org/wiki/Science_Citation_Inc	ex					🗟 🕸 🖒
Image: A state of the stat	<ul> <li>A definition of the second definition</li></ul>	$ \int dt $	And the class of the	4							Not logged in Talk Contributions Create account Log
The relation of the relatio	<ul> <li>A construction of the stand of the</li></ul>	<ul> <li>A constraint of the stand of the st</li></ul>	A concept of the second of the	W C S							
Free Enclosed         In regeneration         ontends         regeneration	Precursor       Provide a start of the free encycloped a	Concentration       A transformation       A	For End Supplication       Form Wikepedia, the free encyclopedia         For Max Number Supplication       Form Wikepedia, the free encyclopedia         For Max Number Supplication       Form Wikepedia, the free encyclopedia         For Max Number Supplication       Form Wikepedia, the free encyclopedia         For Max Number Supplication       Form Wikepedia, the free encyclopedia         Form Wikepedia, the free encyclopedia       Form Wikepedia, the free encyclopedia         Form Wikepedia, the free encyclopedia       Form Wikepedia, the free encyclopedia         Form Wikepedia, the free encyclopedia       Form Wikepedia, the free encyclopedia         Form Wikepedia screen       Form Wikepedia, the free encyclopedia         Form Wikepedia       Form Wikepedia         Form Wikepedia       Form Wikepedia, the free encyclopedia         Form Wikepedia       Form Wikepedia, the free encyclopedia<	α Ω II	Article Talk				Read	Edit View histor	y Search Wikipedia Q
In precEncyclopedia       From Wikipedia, the free encyclopedia         In precEncyclopedia       From Wikipedia, the free encyclopedia         In precEncyclopedia       The Science Citation Index (SC) is a clation index originally produced by the Institute for Sciencific Information (ISI) and created by Eugene Garfield. It was officially launched in Expanded covers more than 8,500 notable end significant journals, errors 150 disciplines, from 1900 the present. These are alternatively described as the world's leading interest of theory covers more than 8,500 notable end significant journals, errors 150 disciplines, from 1900 the present. These are alternatively described as the world's leading interest of theory covers and end evaluable online through different platforms, such as the Web of Science <sup>[1907]</sup> .         The index is made available online through different platforms, such as the Web of Science <sup>[1907]</sup> .         The index is made available online through different platforms, such as the Web of Science <sup>[1907]</sup> .         The index is made available online through different platforms, such as the Web of Science <sup>[1907]</sup> .         The index is made available online through different platforms, such as the Web of Science <sup>[1907]</sup> .         Tote interviction         Ontents [hidd]         1 Contents [hidd]         1 Contents [hidd]         1 Contents [hidd]         2 See also         2 See also         2 See also         3 References         3 References         3 References         3 References </td <td><ul> <li>For Wikpedia, the free ancyclopedia</li> <li>For Wikpedia</li></ul></td> <td>For Wakepedia for the face face of the face of the</td> <td>In the Randword in an proper state in a proper state in</td> <td>WIKIPEDIA</td> <td>Science Citation I</td> <td>ndex</td> <td></td> <td></td> <td></td> <td></td> <td></td>	<ul> <li>For Wikpedia, the free ancyclopedia</li> <li>For Wikpedia</li></ul>	For Wakepedia for the face face of the	In the Randword in an proper state in a proper state in	WIKIPEDIA	Science Citation I	ndex					
animals       1964. It is now owned by Clarivate Analytics (previously the Intellectual Property and Science business of Thomson Reuters). <sup>[1]2[3]41</sup> The larger version (Science Critation Index maters). <sup>[1]2[3]41</sup> The larger version (Science Critation Index <sup>[1]31</sup> 2000-present Core rest maters). <sup>[1]31</sup> Contents [ridid] <sup>1] Chemistry Citation Index <sup>1]31</sup> Contents [ridid] <sup>1] Chemistry Citation Index <sup>1]32</sup> See also <sup>3] References <sup>4]</sup> Further reading <sup>5</sup> Schemal links  </sup></sup></sup>	<ul> <li>Addition of the standard of the s</li></ul>	<ul> <li>A few few for worked by Clarivade Analytics (previously the Intellectual Property and Science Statistics).<sup>[11213]41</sup> The larger version (Science Citation Index fem femanoles) and the femanoles of an operative statistic control in the femanoles) and the femanoles of an operative statistic property and science and technology. Because and analytics (previously the Intellectual Property and Science Statistics).<sup>[11213]41</sup> The larger version (Science Citation Index femanoles) and the femanoles of an operative statistic property and science and technology. Because Analytics (previously the Intellectual Property and Science Analytics). (Previously and Science Analytics) (Previously and Science Analytics) (Previously and Science Analytics). This database allows a researcher to identify which later attales have cited any particular active of any particular attales of any particula</li></ul>	<pre>member of control field is in now owner the Solo notable and significant journals, arous 150 disciplines, from 1900 to the present. These are alternatively described as the work's leading index of the index of a right is index on the Solo notable and significant journals, arous 150 disciplines, from 1900 to the present. These are alternatively described as the work's leading index of the index of a right is index on the Solo notable and significant journals, arous 150 disciplines, from 1900 to the present. These are alternatively described as the work's leading index of the index of a right is index on the Solo notable and significant journals, arous 150 disciplines, from 1900 to the present. These are alternatively described as the work's leading index of the index of a right is index on the Solo notable and significant journals, arous 150 disciplines, from 1900 to the present. These are alternatively described as the work's leading index of the index of a right is index of a right is</pre>		From Wikipedia, the free encyclopedia						
Chemistry Citation Index [edit] The Chemistry Citation Index was first introduced by Eugene Garfield, a chemist by training. His original "search examples were based on [his] experience as a chemist". <sup>[14]</sup> In 1992 an electronic and print form of the inder derived from a core of 330 chemistry journals, within which all areas were covered. Additional information was provided from articles selected from 4,000 other journals. All chemistry subdisciplines were covered: organic, inorganic, analytical, physical chemistry, polymer, computational, organometallic, materials chemistry, and electrochemistry. <sup>[14]</sup> By 2002 the core journal coverage increased to 500 and related article coverage increased to 8,000 other journals. <sup>[15]</sup>	bload file       Chemistry Citation Index [edit]         command link       Chemistry Citation Index was first introduced by Eugene Garfield, a chemist by training. His original "search examples were based on [his] experience as a chemist". <sup>[14]</sup> In 1992 an electronic and print form of the index wa derived from a core of 330 chemistry journals, within which all areas were covered. Additional information was provided from articles selected from 4,000 other journals. All chemistry subdisciplines were covered: organic, inorganic, analytical, physical chemistry, polymer, computational, organometallic, materials chemistry, and electrochemistry. <sup>[14]</sup> by 2002 the core journal coverage increased to 500 and related article coverage increased to 8,000 other journals. <sup>[15]</sup> One 1980 study reported the overall citation indexing benefits for chemistry, examining the use of citations as a tool for the study of the sociology of chemistry and illustrating the use of citation data to "observe" chemistry subfields over time. <sup>[16]</sup>	Decid pages     arrangent link     age information     kiddata item     tet this page     information     kiddata item     intexport     anguages     ang	blodd file   beckal pages   emmannel link   ge information   kkdata item   inkeport   by 2002 the core journal coverage increased to 500 and related article coverage increased to 8,000 other journals. <sup>[15]</sup> by 2002 the core journal coverage increased to 500 and related article coverage increased to 8,000 other journals. <sup>[15]</sup> by 2002 the core journal coverage increased to 500 and related article coverage increased to 8,000 other journals. <sup>[15]</sup> by 2002 the core journal coverage increased to 500 and related article coverage increased to 8,000 other journals. <sup>[16]</sup> by 2002 the core journal coverage increased to 500 and related article coverage increased to 8,000 other journals. <sup>[16]</sup> by 2002 the core journal coverage increased to 500 and related article coverage increased to 8,000 other journals. <sup>[16]</sup> by 2002 the core journal coverage increased to 500 and related article coverage increased to 8,000 other journals. <sup>[16]</sup> by 2002 the core journal coverage increased to 500 and related article coverage increased to 8,000 other journals. <sup>[16]</sup> by 2002 the core journal coverage increased to 500 and related article coverage increased to 8,000 other journals. <sup>[16]</sup> by 2002 the core journal coverage increased to 500 and related article coverage increased to 8,000 other journals. <sup>[16]</sup> by 2002 the core journal coverage increased to 500 and related article coverage increased to 8,000 other journals. <sup>[16]</sup> by 2002 the core journal coverage increased to 500 and related article coverage increased to 8,000 other journals. <sup>[16]</sup> by 2004 the coverage increased to 2004 the potention of the potention of the potention of the potentin tothe potention of the potentin to	ontents eatured content urrent events andom article onate to Wikipedia ikipedia store teraction elp bout Wikipedia bommunity portal ecent changes bontact page bols that links here	1964. It is now owned by Clarivate / Expanded) covers more than 8,500 journals of science and technology, The index is made available online number of journals). This database have been cited most frequently. The Index <sup>[12]</sup> and the Chemistry Citation Contents [hide] 1 Chemistry Citation Index 2 See also 3 References 4 Further reading	nalytics (previously the Intellect notable and significant journals because of a rigorous selection brough different platforms, such allows a researcher to identify v omson Reuters also markets se	ctual Property and Science bus ls, across 150 disciplines, from n process. <sup>[5][6][7]</sup> sh as the Web of Science <sup>[8][9]</sup> a which later articles have cited a	siness of Thomson Reuters). <sup>[1][7</sup> n 1900 to the present. These are and SciSearch. <sup>[10]</sup> (There are als any particular earlier article, or h	<sup>2][3][4]</sup> The larger version ( e alternatively described a so CD and printed editions have cited the articles of a	Science Citation s the world's leadin s, covering a small any particular author	Index ng Producer Clarivate Analytics (Canada and Hong Kong) History 2000-present ler Coverage Disciplines Science, medicine, and technology Print edition ISSN 0036-827X fr Links
The Chemistry Citation Index was first introduced by Eugene Garfield, a chemist by training. His original "search examples were based on [his] experience as a chemist". <sup>[14]</sup> In 1992 an electronic and print form of the inder derived from a core of 330 chemistry journals, within which all areas were covered. Additional information was provided from articles selected from 4,000 other journals. All chemistry subdisciplines were covered: organic, inorganic, analytical, physical chemistry, polymer, computational, organometallic, materials chemistry, and electrochemistry. <sup>[14]</sup> By 2002 the core journal coverage increased to 500 and related article coverage increased to 8,000 other journals. <sup>[15]</sup>	Image: Information ge information kidata item ge information kidata item ge into space       The Chemistry Citation Index was first introduced by Eugene Garfield, a chemist by training. His original "search examples were based on [his] experience as a chemist". <sup>[14]</sup> In 1992 an electronic and print form of the index was first introduced by Eugene Garfield, a chemist by training. His original "search examples were based on [his] experience as a chemist". <sup>[14]</sup> In 1992 an electronic and print form of the index was first introduced by Eugene Garfield, a chemist by training. His original "search examples were based on [his] experience as a chemist". <sup>[14]</sup> In 1992 an electronic and print form of the index was first introduced by Eugene Garfield, a chemist by training. His original "search examples were based on [his] experience as a chemist". <sup>[14]</sup> In 1992 an electronic and print form of the index was first introduced by Eugene Garfield, a chemist by training. His original "search examples were based on [his] experience as a chemist". <sup>[14]</sup> In 1992 an electronic and print form of the index was first introduced by Eugene Garfield, a chemist by training. His original "search examples were based on [his] experience as a chemist". <sup>[14]</sup> In 1992 an electronic and print form of the index was first introduced by Eugene Garfield, a chemist by training. His original "search examples were based on [his] experience as a chemist". <sup>[14]</sup> In 1992 an electronic and print form of the index was first introduced by Eugene Garfield, a chemistry chemistry chemistry. <sup>[14]</sup> nt/export       The Chemistry Citation Index was first introduced by Eugene Garfield, a chemistry, and electrochemistry. <sup>[14]</sup> wnload as PDF       By 2002 the core journal coverage increased to 500 and related article coverage increased to 8,000 other journals. <sup>[15]</sup> wnload as PDF       One 1980 study	Image: Information kidata item ge information kidata item e this page   The Chemistry Citation Index was first introduced by Eugene Garfield, a chemist by training. His original "search examples were based on [his] experience as a chemist". <sup>[14]</sup> In 1992 an electronic and print form of the index was derived from a core of 330 chemistry journals, within which all areas were covered. Additional information was provided from articles selected from 4,000 other journals. All chemistry subdisciplines were covered: organic, inorganic, analytical, physical chemistry, polymer, computational, organometallic, materials chemistry, and electrochemistry. <sup>[14]</sup> By 2002 the core journal coverage increased to 500 and related article coverage increased to 8,000 other journals. <sup>[15]</sup> One 1980 study reported the overall citation indexing benefits for chemistry, examining the use of citations as a tool for the study of the sociology of chemistry and illustrating the use of citation data to "observe" chemistry subfields over time. <sup>[16]</sup>	The Chemistry Citation Index was first introduced by Eugene Garfield, a chemist by training. His original "search examples were based on [his] experience as a chemist". <sup>[14]</sup> In 1992 an electronic and print form of the index was derived from a core of 330 chemistry journals, within which all areas were covered. Additional information was provided from articles selected from 4,000 other journals. All chemistry subdisciplines were covered: organic, inorganic, analytical, physical chemistry, polymer, computational, organometallic, materials chemistry, and electrochemistry. <sup>[14]</sup> By 2002 the core journal coverage increased to 500 and related article coverage increased to 8,000 other journals. <sup>[15]</sup> One 1980 study reported the overall citation indexing benefits for chemistry, examining the use of citations as a tool for the study of the sociology of chemistry and illustrating the use of citation data to "observe" chemistry subfields over time. <sup>[16]</sup> By anguages By anguages But and Humanities Citation Index, which covers 1130 journals, beginning with 1975.		Chemistry Citation Inde	X [edit]					
By 2002 the core journal coverage increased to 500 and related article coverage increased to 8,000 other journals. <sup>[15]</sup>	Minimute protection of the study of the sociology of chemistry and illustrating the use of citation data to "observe" chemistry subfields over time. <sup>[16]</sup>	Interport       One 1980 study reported the overall citation indexing benefits for chemistry, examining the use of citations as a tool for the study of the sociology of chemistry and illustrating the use of citation data to "observe" chemistry subfields over time. <sup>[16]</sup> nguages       Image: Image	Intrexport          One 1980 study reported the overall citation indexing benefits for chemistry, examining the use of citations as a tool for the study of the sociology of chemistry and illustrating the use of citation data to "observe" chemistry subfields over time. <sup>[16]</sup> nguages   nguages   Image:	ermanent link ige information kidata item	The Chemistry Citation Index was fi derived from a core of 330 chemistr	st introduced by Eugene Garfie / journals, within which all area	as were covered. Additional info	ormation was provided from arti			
	subfields over time. <sup>[16]</sup>	subfields over time. <sup>[16]</sup> guages guages See also [edit]	subfields over time. <sup>[16]</sup> subfields over time. <sup>[16]</sup> See also [edit] •Arts and Humanities Citation Index, which covers 1130 journals, beginning with 1975. subsamples in each redshift bin. Overall, u-band luminosity is nearly independent of the local	nt/export	By 2002 the core journal coverage	creased to 500 and related art	ticle coverage increased to 8,0	000 other journals. <sup>[15]</sup>			
	guages ♦ See also rotti	See also [edit]	See also [edit] utsch • Arts and Humanities Citation Index, which covers 1130 journals, beginning with 1975. wchen (\\140.11 • • • • • • • • • • • • • • • • • •			citation indexing benefits for cl	hemistry, examining the use of	f citations as a tool for the study	of the sociology of chem	istry and illustrating	g the use of citation data to "observe" chemistry
See also [edit]		Arts and Lhumanitian Ottotian Index which as we do a similar with 4075			See also [edit]					自 En 🗉	፤@ 正 ∎ ★
	Ante and Ulumentities Ottation Index which according to the neuronal characteristic with 4075				Arts and Humanities Citation Inc	ex, which covers 1130 journals	, beginning with 1975.				

₱ 1_c2 0_\$05770073103100	102-main ndf - Adoba Acrobat Pro	
W Impact factor - Wikipe	dia × +	— — ×
$\leftrightarrow$ $\rightarrow$ C $$ en.w	ikipedia.org/wiki/Impact_factor	
17 min the		Log in Talk Contributions Create account Log in
WC S	Article Talk	Read Edit View history Search Wikipedia Q
金维 7		
WIKIPEDIA	Impact factor	
The Free Encyclopedia	From Wikipedia, the free encyclopedia	
Main page	This article is about a measure of journal influence. For other similar metrics, see Citation	mpact.
Contents Featured content	The impact factor (IF) or journal impact factor (JIF) of an academic journal is a scientomet	ic index that reflects the yearly average number of citations that articles published in the last two years in a given journal received. It
Current events	is frequently used as a proxy for the relative importance of a journal within its field; journals w	th higher impact factors are often deemed to be more important than those with lower ones.
Random article Donate to Wikipedia	Contents [hide]	
Wikipedia store	1 History 2 Calculation	
Interaction	3 Use	
Help About Wikipedia	4 Criticisms 4.1 Validity as a measure of importance	
Community portal	4.2 Editorial policies that affect the impact factor	
Recent changes Contact page	4.3 Correlation between impact factor and quality	
Tools	4.4 Responses 5 Closely related indices	(上)を見ていた。 (注)
What links here	6 Other measures of impact	*
Related changes	7 Counterfeit	
Upload file Special pages	8 See also 9 Notes	
Permanent link	10 References	
Page information Wikidata item	11 Further reading	
Cite this page	12 External links	
In other projects	History (1991)	
Wikimedia Commons	History [edit]	
Wikiquote		formation (ISI). Impact factors are calculated yearly starting from 1975 for journals listed in the <i>Journal Citation Reports</i> (JCR). ISI ISI. In 2018, Thomson ISI was sold to <i>Onex Corporation</i> and <i>Baring</i> $P_{[1]} \in \mathbb{T}_{0} \oplus \mathbb{T}_{0}^{[2]}$ They founded a new corporation,
Print/export Download as PDF	Clarivate, which is now the publisher of the JCR. $^{[3]}$	vely describ
Printable version		d printed ed ▼ 1 the articles
🥪 wche	en (\\140.11	Interaction Intera
← 🔎 在這裡輸入文	字來搜尋 🛛 🔄 📄 🥭 🗐 💶 🧿	- 🥙 💶 🥼 😕

Journal	<b>Impact Factor (2018)</b>	Scimago (SJR) (2018)
Nature	43.070	16.345
Science	41.063	13.251
ARA&A	37.8 (2016)	17.101
A&A Review	11.611	5.247
A&A	6.209	2.527
ApJ	5.580	2.741
ApJL	8.374	3.864
ApJS	8.311	4.545
AJ	5.497	2.770
MNRAS	5.231	2.422
Nature Astronomy	10.500	2.862
Icarus	3.565	2.241

PUBLISHING	The Astrophysical Journal	Current v
THE	is devoted to recent	Numbe
ASTROPHYSICAL IOURNAL	developments, discoveries,	
	and theories in astronomy	Journal a
1 1 1 1 1 1 1 1 1 1 1 1 1 1 1 1 1 1 1	and astrophysics.	Vol 909
A MARINE IN	Publications in ApJ	V01 905
27.+77. sft	constitute significant new	
· · ·	research that is directly	
	relevant to astrophysical	
	applications, whether based	
	on observational results or	
	on theoretical insights or	
	modeling.	

Submit an article

Number 1, 2021 March 1	~	Go
ournal archive		
		Go

#### AAS PUBLICATIONS

The Astrophysical Journal

The Astronomical Journal

The Astrophysical Journal Supplement Series

The Astrophysical Journal Letters

Research Notes of the AAS

The Planetary Science Journal

**5.745** 2019 Impact factor

Most read

Most cited

Latest articles

# JOURNAL LINKS Submit an article Author instructions Editorial board Copyright and permissions Ethics policy Article charges Pricing and ordering Focus issues Contact us This site uses cookies. By continuing to use this site you agree to our use of cookies. To find out more, see our Privacy and Cookies policy.

Θ

۲

## THE ASTROPHYSICAL JOURNAL AN INTERNATIONAL REVIEW OF SPECTROSCOPY AND ASTRONOMICAL PHYSICS VOLUME I JANUARY 1895 NUMBER 1 ON THE CONDITIONS WHICH AFFECT THE SPECTRO-PHOTOGRAPHY OF THE SUN. By Albert A. Michelson.

1895ApJ

THE recent developments in solar spectro-photography are in great measure due to the device originally suggested by Janssen and perfected by Hale and Deslandres, by means of which a photograph of the Sun's prominences may be obtained at any time as readily as it is during an eclipse. The essential features of this device are the simultaneous movements of the collimator-slit across the Sun's image, with that of a second slit (at the focus of the photographic lens) over a photographic plate. If these relative motions are so adjusted that the same spectral line always falls on the second slit, then a photographic image of the Sun will be reproduced by light of this particular wavelength.

Evidently the process is not limited to the photography of the prominences, but extends to all other peculiarities of structure which emit radiations of approximately constant wavelength; and the efficiency of the method depends very largely upon the *contrast* which can be obtained by the greater enfeeble-

## THE

## ASTROPHYSICAL JOURNAL

#### AMERICAN ASTRONOMICAL SOCIETY CENTENNIAL ISSUE

Selected Fundamental Papers Published This Century in The Astronomical Journal and The Astrophysical Journal

Edited by Helmut A. Abt

Volume 525, Number IC, Part 3 PUBLISHED BY THE UNIVERSITY OF CHICAGO PRESS FOR THE AMERICAN ASTRONOMICAL SOCIETY

#### A Brief Survey and Introduction of Some Astronomy- or Astrophysics-related Journals

Cheng-Lin Liao<sup>1</sup>

<sup>1</sup>Department of Physics, National Central University, 300 Zhongda Road, Zhongli, Taoyuan 32001, Taiwan

#### 1. ASTRONOMY- OR ASTROPHYSICS-RELATED JOURNALS

There are many journals that publish astronomy- or astrophysics-related research results. Some of the journals have associated publications that publish research instantly, such as Letters or Supplements. Table.1 lists some of the journals that allow scientists to publish papers related to astronomy or astrophysics.

Journal	Abbreviation	Associated Publications	Impact Factor in 2019
Nature	Nat	Letters and Supplements	42.778
Science	Sci	Letters	41.845
Astronomical Journal	AJ	Letters and Supplements	5.838
Astrophysical Journal	ApJ	Letters and Supplements	5.745
Astronomy & Astrophysics	A&A	Letters and Supplements	5.636
Monthly Notices of the Royal Astronomical Society	MNRAS	Letters	5.356
Publications of the Astronomical Society of the Pacific	PASP		3.985
Publications of the Astronomical Society of Japan	PASJ		3.877
Acta Astronomica	Acta Astron.		2.063
Astrophysics & Space Science	Ap&SS		1.430
Astronomy & Geophysics	A&G		0.500

 Table 1. Journals Comparison

NOTE—Note that the A&A Supplement Series has merged with the main title Astronomy & Astrophysics from 2001 January 1.

#### 2. THE "CORE" JOURNALS

Among so many astronomy-related journals, there are some journals that have more significant to the academia. These journals usually have higher impact factor. Of all the journals listed in Table.1, here selects the top three highest impact factor journals that only publish research related to astronomy or astrophysics as the "core" journals. These are the Astronomical Journal (AJ) and the Astrophysical Journal (ApJ). The following paragraph summarizes some information about these three core journals.

• The Astronomical Journal (AJ)

The AJ is a monthly scientific journal.

The AJ is published in English.

The AJ was was published by the University of Chicago Press before 2009, and the publisher is Institute of Physics (IOP) Publishing now.

• The Astrophysical Journal (ApJ)

The ApJ publishes three times a month.

The ApJ is published in English.

2

The ApJ was was published by the University of Chicago Press before 2009, and the publisher is Institute of Physics (IOP) Publishing now.

• Astronomy & Astrophysics (A&A)

A&A is a monthly scientific journal.

A&A is published in English.

A&A is published by Édition Diffusion Presse (EDP) Sciences.

#### 3. COMPARISON BETWEEN THE "CORE" JOURNALS

The publishing format of the AJ and the ApJ are the same since these two journals are both the American Astronomical Society (AAS) Journals. In contrast to the AAS Journals, A&A is published by EDP Sciences. Therefore, the layout of A&A is different from the AAS Journals. The following paragraph makes some comparisons between these two different journals' patterns in terms of the title, abstract, and references. Figure 1 are the first page of the paper from the AJ, the ApJ, and A&A, respectively.

				(D ESO 2011	Astrophysics
The Arransoners, America, 14977 (12pp), 2014 Nevember 0.204 The America Immune Tests, Artiste served Paterio de U.S.	442-10 10000006 4256/1469/07	Tar Astronomical Journey, 650,791–813, 2006 Gauder 20 © 2018 The Astronomical Society, All rights search Dated in U.S.A.	0		NUMBER OF STREET
				Formation and evolution of	dwarf early-type galaxies
COLOR-MASS-TO-LIGHT-RATIO RELATIONS FOR DISK GALAXIES		THE KINEMATIC STRUCTURE OF MERGER REMNANTS		in the Virgo c	
<sup>1</sup> Department of Astronomy, Case Workern Reserve Univer <sup>2</sup> Demattement of Provins, University of Operation	ND JAMES M. SCHOMBERT <sup>2</sup> and Christian U. (1944)06. USA, may respende blene and Engine. (20) 97400, USA, polyarbet/sizerput.edu // Adv/? polyablend 2004 Experiment /9	T. J. Cox, <sup>1</sup> Sevenees N. Durns, <sup>1</sup> Tr Prace F. Horeros, <sup>1</sup> Baser Ren Period 305 December	nova Di Marmo," Las Hrangent," nemos," ann Verann Smoren." 21. auropeul 2006 Adv 4	I. Internal kir	ematics
				E. Toloba <sup>1</sup> , A. Boselli <sup>2</sup> , A. J. Cenarro <sup>3</sup> , R. F. Peletier <sup>4</sup> , J. (	Sorgas <sup>1</sup> , A. Gil de Paz <sup>1</sup> , and J. C. Muñoz-Mateos <sup>1,5</sup>
We combine Spirzer 3.6 µm observations of a sample with optical humanization and colors is not population commonly employed models fails to provide self-consiste the optical IV brand, but drouges at larger wavelength with unbrandial currently and drouges at larger wavelength with unbrandial currently and drouges at larger wavelength with unbrandial currently and the set of the set o		daik galasisis. In particular, we show that means of dai gay, nor thermation, functions to monopersonar, and gate provide the second second second second second second training and the second second second second second in the second second second second second second second second second second second second second second training and the second second second second second second second second second second second second periodic difficulty and second second second second periodic difficulty and second second second second second periodic difficulty, second secon	structure of commute form the segment of applications proved on the segmentation in the kinetic barrier of the segmentation proved on the segmentation in the kinetic barrier of the second commutation of the second second second second second second letter or parallel for an investment of the second different second second second second second second second second second second second second second second different second second second second second second different second second second second second second second second second second second second second second different second second second second second second second second different second second second second second second second second second different second second second second second second second second second s	<ul> <li>Programmer &amp; Antonine Structure (See Structure).</li> <li>Structure Structure).</li> <li>Structure Structure (See Structure).</li> <li>Structure Structure (See Structure).</li> <li>Structure Structure).</li> <li>Structure Structure (See Structure).</li> <li>Structure Structure.</li> <li>Structure.</li> <li>Structure Structure.</li></ul>	Internet of Adda (2000 Hands) Agen in a (Educational Conference of Adda (2000 Hands) France (2000 Hands) (200
minimized provides a starting of the starting strength of the starting	<text><section-header><text><text><text></text></text></text></section-header></text>	<text><text><footnote><footnote><footnote><footnote></footnote></footnote></footnote></footnote></text></text>	<text><text><text></text></text></text>	Supported particles during the label to the product the set of th	Interim opposed and hermites, 6- patients thermatics and application, is charact, forgeness A, Bargach, 1994). They some and any end opposed and the some and the some some and any end opposed and the some and the some some and any end opposed and the some and the some and any end opposed and the some and the system and the some and the some and the some and the system and the some and the some and the some and the system and the some and the some and the some and the system and the some and the some and the some and the system and the some and t
(;	a)	(t	))	(c)	

A&A 526, A114 (2011) DOI: 10.1051/0004-6361/20101534

Astronomy

Figure 1. (a) McGaugh & Schombert (2014) from the AJ, (b) Cox et al. (2006) from the ApJ, and (c) Toloba, E. et al. (2011) from A&A.

The most different of the title of these two kinds of journals is the capitalization. The title's letters of the AAS Journals are all in capital, but A&A's titles are like the regular sentences which means that only the first word of the title is in capital. In addition, the existence of acronyms in A&A's titles is forbidden; however, the AAS Journals do not have this restriction.

The abstract of all these journals should be short but informative. Authors are allowed to summarize clearly the contents and conclusions in only one paragraph. In fact, abstracts of the AAS Journals should not be more than 250 words, and the abstract length of A&A is 300 words. For more detail information, please refer to the author guide of these journals.

The references, both for the AAS Journals and the A&A, should be cited in the text with the form of the last name of the author(s) and the published year. All the references should also be listed in the REFERENCES section for all these journals. If the reference is finished by more than five authors, the last name of the first three authors should be listed in the REFERENCES for both the AAS Journals and A&A. The order of the references of the AAS journals and A&A is the same, that is in the order of the last name of the first author alphabetically. For more detail instructions, please refer to the author guide of these journals.

#### 4. OVERVIEW OF ONE JOURNAL FROM THE ASTROPHYSICAL JOURNAL

The paper selected from the Astrophysical Journal is Chen & Hwang (2020), which is published on 2020 November 1. The two authors are from Graduate Institute of Astronomy, National Central University in Taiwan. They investigated the dark matter distributions of the Early-type galaxies (ETGs) and the spiral galaxies in the local universe (less than 50 Mpc) by analyzing the dynamics of the satellite galaxies. The data they selected comes from the Extragalactic Distance Database with the  $K_S$  band absolute magnitudes of the host galaxies between -22 mag and -25 mag.

They simulated the dynamics of the host galaxy from the satellite galaxies at different elliptical orbits in random line-of-sight. By comparing the observational data and the statistical results of their simulations, they suggested that the orbits of the satellite galaxies of the ETGs might be more elongated than them of the spiral galaxies. This indicates that the dark matter fraction in the ETGs is higher comparing to the spiral galaxies. Their results are worth comparing with some previous studies (Sanders 2014; Romanowsky et al. 2003; van de Ven et al. 2010; Ruff et al. 2011; Lane et al. 2015; Nigoche-Netro et al. 2014; Boardman et al. 2016; Jin et al. 2019; Wojtak & Mamon 2013). Please refer to Chen & Hwang (2020) to see more exhaustive information of their research.

#### 5. THE "OFF-CORE" JOURNAL

In contrast to the "core" journals, the impact factor of Astronomy & Geophysics (A&G) is relatively low. Although the impact factor of A&G is the lowest in Table.1, National Central University Library had subscribed to it from 2009 to 2012. In fact, only Publications of the Astronomical Society of Japan (PASJ) and Acta Astronomica (Acta Astron.) never have been subscribed by National Central University Library among all the journals listed in Table.1.

3

#### 6. SOME TERMINOLOGIES ABOUT JOURNALS

#### • Science Citation Index (CSI)

CSI is an online citation index created by Institute for Scientific Information (ISI) in 1960. It widely covers journals of science and technology and gives some quantity numbers to rank out the journals, such as the impact factor and the total cites.

#### • Impact Factor (IF)

The IF represents the citations of a journal in a certain year. It is one of the important index that reflects the significance of the journals. IF is the ratio of the total citations of the last two years' articles of a given journal and the total numbers of the articles published in that journal in the last two years. For example, the IF in 2019 of a given journal is the citations in 2019 of the articles published in 2017 and 2018 divides by the total numbers of articles published in 2018.

#### • Open Access (OA)

The open access is a set of principles that allows the research results to be put on the Internet. The main features of the open access journals include:

1. They are digital academic journals in free.

- 2. The authors of the open access journals are allowed to retain the copyright.
- 3. The open access journals have the right to use Creative Commons (CC).

#### REFERENCES

Boardman, N. F., Weijmans, A.-M., van den Bosch, R., et al. 2016, Monthly Notices of the Royal Astronomical Society, 460, 3029, doi: 10.1093/mnras/stw1187
Chen, C.-Y., & Hwang, C.-Y. 2020, ApJ, 903, 38, doi: 10.3847/1538-4357/abb76c
Cox, T. J., Dutta, S. N., Matteo, T. D., et al. 2006, The Astrophysical Journal, 650, 791, doi: 10.1086/507474
Jin, Y., Zhu, L., Long, R. J., et al. 2019, Monthly Notices of the Royal Astronomical Society, 491, 1690, doi: 10.1093/mnras/stz3072
Lane, R. R., Salinas, R., & Richtler, T. 2015, A&A, 574, A93, doi: 10.1051/0004-6361/201424074
McGaugh, S. S., & Schombert, J. M. 2014, AJ, 148, 77, doi: 10.1088/0004-6256/148/5/77 Nigoche-Netro, A., Ruelas-Mayorga, A., Lagos, P., et al. 2014, Monthly Notices of the Royal Astronomical Society, 446, 85, doi: 10.1093/mnras/stu2045
Romanowsky, A. J., Douglas, N. G., Arnaboldi, M., et al. 2003, Science, 301, 1696, doi: 10.1126/science.1087441
Ruff, A. J., Gavazzi, R., Marshall, P. J., et al. 2011, ApJ, 727, 96, doi: 10.1088/0004-637X/727/2/96
Sanders, R. H. 2014, MNRAS, 439, 1781, doi: 10.1093/mnras/stu057 Toloba, E., Boselli, A., Cenarro, A. J., et al. 2011, A&A, 526, A114, doi: 10.1051/0004-6361/201015344
van de Ven, G., Falcón-Barroso, J., McDermid, R. M., et al. 2010, ApJ, 719, 1481, doi: 10.1088/0004-637X/719/2/1481
Wojtak, R., & Mamon, G. A. 2013, MNRAS, 428, 2407, doi: 10.1093/mnras/sts203

#### Astronomical Journal Writing HW2

Po Chih  $Hsu^1$ 

<sup>1</sup>Department of Atmospheric Science, National Central University (NCU), No. 300, Zhongda Rd., Zhongli District, Taoyuan City 320317, Taiwan (R.O.C.)

#### 1. ASTRONOMY- OR ASTROPHYSICS-RELATED RESEARCH JOURNAL

Table 1 is the table of ten astronomy related journals. The table include journal name, associated publication, letter or supplement, and impact factor. Only three journals has letter or supplement or both, The Astronomical Journal and The Astrophysical Journal have both, and Monthly Notices of the Royal Astronomical Society (MNRAS) has letter. Impact factor are all in 2019.

Journal Name	Associated Publications	Letter or Supplement	Impact factor
The Astronomical Journal	Yes	Letter and Supplement	5.838
The Astrophysical Journal	Yes	Letter and Supplement	5.745
Astronomy and Astrophysics (A&A)	No	Х	5.395
Nature Astronomy	No	Х	11.518
Monthly Notices of the Royal Astronomical Society (MNRAS)	Yes	Letter	5.356
Astrophysics and Space Science (Ap&SS)	No	Х	1.430
Science	No	Х	41.845
Annual Review of Astronomy and Astrophysics	No	Х	32.963
Meteoritics & Planetary Science	No	Х	2.863
The Astronomy and Astrophysics Review	No	Х	16.000

Table 1. 10 Astronomy- or Astrophysics-related Research Journal

# 2. CORE JOURNALS

I define the criteria of core journal as the impact factor greater than 5. Thus, in table 1, there are eight journals which can be regraded as core journals, including The Astronomical Journal (AJ), The Astrophysical Journal, Astronomy and Astrophysics (A&A), Monthly Notices of the Royal Astronomical Society (MNRAS), Nature Astronomy, Science, Annual Review of Astronomy and Astrophysics, and The Astronomy and Astrophysics Review. Table 2 shows the information of those eight journals, publish language, publish frequency, and publisher are included.

## 3. COMPARE THE STYLE OF CORE JOURNALS

- 1. Astronomical Journal and Astrophysical Journal have the same layouts, including title, abstract, text(figure and table), acknowledgements, appendices, and reference
- 2. layout of MNRAS is different with the one of A&A and Science, tile, author, and abstract of MNRAS must align in the left, on the other hand, Science and A&A must be in the cenetr.
- 3. Acknowledgments, data availability, reference are no required to number.
- 4. Every vocabulary in title of Science, Astronomical Journal, and Astrophysical Journal must be capital, while only the first letter of first vocabulary in title of Astronomy & Astrophysics must be capital.

## 4. IDENTIFY ONE OFF-CORE JOURNAL. DOES OUR LIBRARY SUBSCRIBE TO IT.

The off-core journal in table 1 includes Astrophysics and Space Science (ApSS), and Meteoritics & Planetary Science. Our library subscribes both of these two journals.

# HSU ET AL.

Table 2.	Information	of Core	Research Journa	al

Journal Name	Language	Frequency	publisher
The Astronomical Journal	English	Monthly	IOP Publishing for the AAS
The Astrophysical Journal	English	3 months	IOP Publishing for the AAS
Astronomy and Astrophysics (A&A)	English	Monthly	EDP Sciences for ESO
Nature Astronomy	English	Monthly	Nature Publishing Group (U.K.)
Monthly Notices of the Royal Astronomical Society (MNRAS)	English	Three per month	Oxford University Press
Science	English	Weekly	American Association for the Ad- vancement of Science
Annual Review of Astronomy and Astro- physics	English	Annually	Annual Reviews (U.S.)
The Astronomy and Astrophysics Review	English	Quarterly	Springer-Verlag GmbH Germany

## 5. SELECT A PAPER.

Paper title: OPTICAL LINEAR POLARIZATION OF LATE M AND L TYPE DWARFS.

Journal: The Astrophysical Journal, 621:445–460, 2005 March 1.

Author: M. R. Zapatero Osorio, J. A. Caballero, and V. J. S. Be'jar.

This paper report a linear observations in the Johnson *I*-band filter of 44 ultracool dwarfs. 11 dwarfs (10 L type and 1 M type) has significant linear polarization, which polarization degrees ranging from 0.2%–2.5%. The authors also found that found the evidence for a larger frequency of high *I*-band polarization in the coolest objects, meaning that there are significant amounts of dust in L-type atmospheres.

# 6. WHAT IS THE SCIENCE CITATION INDEX? WHAT IS THE IMPACT FACTOR? WHAT IS THE OPEN ACCESS POLICY? PLOS ONE?

Science citation index (SCI): this index described the world's leading journals of science and technology, because this index covers more than 9,200 journals, across 178 disciplines, from 1900 to present.

Impact factor (IF): this factor shows the yearly average number of citations of articles published in the last two years in a given journal.

Open access policy: public have the right to access the published results, papers, and so on freely, which is funded by academic and scientific research.

PLOS one: PLOS is the aberration of Public Library of Science, PLOS one is a peer-reviewed open access scientific journal published by the Public Library of Science (PLOS). PLOS one publish any research in the field of science and medicine.

# REFERENCES

# Assignment#3

#### Chen-Yen Hsu

#### Spring 2021

# 1 Astro. Journals

- The Astronomical Journal(AJ)
- The Astrophysical Journal (ApJ)
  - The Astrophysical Journal Letters (ApJL)
  - The Astrophysical Journal Supplement Series (ApJS)
- Astronomy & Astrophysics (A&A)
- Monthly Notices of the Royal Astronomical Society (MNRAS)
- Icarus
- Acta Astronomica
- Astronomy Reports
- AIAA Journal
- Bulletin of the American Astronomical Society (BAAS)
- Meteoritics & Planetary Science
- Nature Astronomy
- Planetary and Space Science (P&SS)
- Research in Astronomy and Astrophysics

# 2 Core Journals

("Core": The journals we have learned that are "important" in Seminar I and "common" ones we can see on our website -professors' profiles -)

Journal	Language	Frequency	Publisher
AJ	English	monthly	IOP Publishing for the AAS
A p J	English	3 per month	IOP Publishing for the AAS
A&A	English	monthly	EDP Sciences for ESO
MNRAS	English	3 per month	Oxford University Press for RAS
Icarus	English	monthly	Elsevier

#### 3 Comparisons between the Core Journals

- 1. The AJ and ApJ have the same layouts (by the same publisher).
- 2. Three among the core journals, AJ, ApJ and MNRAS, have the same layout in title with capitalized first letters of every single word (except for non-heading articles and prepositions).
  - Ex: On the Zero Point Constant of the Bolometric Correction Scale
- 3. On the other hand, A&A and Icarus only capitalize the first letter of the first word.
  - Ex: Distance to three molecular clouds in the central molecular zone
- 4. All the abstracts are centered and without divided into columns.
- 5. Abstract, References, Appendix, etc. are not numbered. Only the contents of the paper (introduction, method, conclusions, and so forth) are numbered.

#### 4 A Recent Paper

Title: The Source Locations of Major Flares and CMEs in Emerging Active Regions Journal: ApJ Author: Lijuan Liu, Yuming Wang, Zhenjun Zhou and Jun Cui (China)

They tracked several ARs of the Sun and identify the patterns of the PILs, aiming to figure out the relations between the solar activities (Flares and CMEs) and ARs.

# 5 An Off-Core Journal

Journal: Planetary and Space Science (P&SS) Subscribe: Yes (see Figure 1)

#### 6 Others

- Science Citation Index: A database includes several kinds of scientific publication for bibliography index
- **Impact Factor**: An index for evaluating the importance of an academic journal
- **Open Access**: To free (for users) peer-reviewed, academic research outputs. People can access the resources online and free.
- **PLOS One**: Public Library of Science. A journal of scientific, peerreviewed open access, research



超口 工吃 127 多伤又刷旦吗	題名	主題	找尋	參考文獻查詢
------------------	----	----	----	--------

<u>0-9 A B C D E F G H I J K L M N O P Q</u> つ タ ロ に カ 去 ろ カ ≪ ち 厂 ዛ く T		
	17 18 19 20 21 22 23 24 25 26+ Others	Go
刊 名: Planetary	○ 開頭以 ● 包含	_

Total nun	nber of	e-Journa	als: 8
詳細			

Journal title	ISSN	Actions
Annual Review of Earth and Planetary Sciences	0084-6597	() <b>V</b> SFX ()
Earth and planetary science letters	0012-821X	(i) <b>SFX</b> ()
Global and planetary change <sup>S</sup> [View journal history for additional full text]	0921-8181	() <b>8 FX</b> ()
The Lancet Planetary Health	2542-5196	() <b>SFX</b> ()
Meteoritics & Planetary Science	1086-9379	() <b>SFX</b> ()
Physics of the earth and planetary interiors	0031-9201	() <b>SFX</b> ()
Planetary and space science	0032-0633	() <b>SFX</b> ()
Procedia Earth and Planetary Science	1878-5220	() SFX ()

# Figure 1: NCU Library Collections (screenshot)

	Differences between Astronomical Journals
1	TZU-HSI SUNG <sup>1</sup> AND WEN-PING CHEN <sup>1</sup>
2 3	<sup>1</sup> Institute of Astronomy, National Central University No.300, Zhongda Rd., Zhongli Dist., Taoyuan City 32001, Taiwan (R.O.C.)
4	(Dated: March 14, 2021; UTC: 21:30)
5	Keywords: Journal — Impact factor — Science Citation index (SCI) — Open access
6	1. BASIC INTRODUCTION ABOUT JOURNALS
7	(a) What is Science Citation Index(SCI)?
8	It is a citation index produced by Institute for Scientific Information. Based on the theory of citation analysis
9	by S. C. Bradford, SCI compares the citation count rate, impact factor of journals, people, institutes, etc., and then record the most world-leading articles that improve the science and technology. Now, there is a
10 11	larger version called Science Citation Index Expanded (SCIE), which includes more than 8500 journals that
12	are the most influential among all the disciplines.
13	(b) What is Impact Factor?
14	Impact factor(IF) is an important factor that people can determine whether a journal is influential in the
15	world or not. It is usually calculated by two parameters.
16	$IF = \frac{CC}{Ar}$
17	where $CC$ is the citation counts of one journal, usually, in the past two year; $Ar$ is the number of articles
18	released by one journal, also, in the past two year. The actual meaning of $IF$ is that the citation counts

per article from one journal. 19

20	(c) What is open-access policy?
21	Open-access policy is a policy that all the scientific articles, like peer-reviewed articles, conference paper,
22	are recommended to be shared, downloaded, and read by researcher.
23	(d) What is PLOS one?
24	The full name of PLOS one is <i>Public Library of Science one</i> . It is a peer-review, open-access journal,
25	which have published the most amount of articles, including all kinds of disciplines. The impact factor of
26	PLOS one is $2.806$ .
	CUDUEN OF LOUDNALC
27	2. SURVEY OF JOURNALS
28	I look for ten journals, which are (1) The Astronomical $Journal(AJ)$ , (2) The Astrophysical $Journal(ApJ)$ ,
29	(3) nature, (4) Monthly Notices of the Royal Astronomical Society(MNRAS), (5) Publications of the
30	$Astronomical \ Society \ of \ Australia(PASA), \ (6) \ Astronomy \ \& \ Astrophysics(A\&A), \ (7) \ New \ Astronomy,$
31	(8) Cosmic Research, (9) Astronomy Letters, (10) Earth, Moon, and Planets, to see if there are associated
32	publications of them. I find that <i>The Astronomical Journal</i> is associated with the <i>The Astronomical Journal</i>
33	Letters and The Astronomical Journal Supplement Series; MNRAS has MNRAS Letters; nature can be
34	associated with <i>nature astronomy</i> in the field of astronomy and, also, <i>nature review</i> .
35	3. CORE JOURNALS
36	Defining a core journal is such a difficult and complex work. According to The Serials Librarian, Journals in the

Defining a core journal is such a difficult and complex work. According to *The Serials Librarian, Journals in the Core Collection*(Thomas E. Nisonger et al., 2007)<sup>[1]</sup>, there are lots of methods to identify a core journal, like subjective Schwarz et al.

<sup>38</sup> judgement by experts; coverage by abstracting and indexing services; overlapping library holdings/subscriptions; cita-

tion data including total citation counts, coverage in the journal citation reports, discipline impact factor; Bradford's

Law, and so on. I cannot use all the method to find out the core journals, so I decide to use the relation between

<sup>41</sup> Bradford's law and impact factor to distinguish the core journals and off-core journals.

The Bradford's law tells us how to identify a core journal through the citation counts. If we arrange all the journals from the highest citation counts to the lowest citation counts, and then divide all the citation counts from all the journals into n parts, i.e., for each part, we have the number of journals. Bradford found that the ratio of number of journals between different parts would be like,

46 
$$n_i: n_2: n_3 = 1: a: a^2 \approx 1: 5: 25$$

where  $n_1$  is the number of journals in  $i^{th}$  part; a is a constant which is about 5 suggested by Bradford. For this case,

I only focus on the first two part, which is  $n_1 : n_2 = 1 : 5$ ,  $n_1$  is so called the number of core journals, and  $n_2$  is the number of off-core journals, i.e., core journal has citation counts 5 times more than off-core journals.

<sup>50</sup> Impact factor(IF) means the average citation counts per article, so I can compare the value of impact factor through

the Bradford's Law between different journals to see which journal is core journal or off-core journal. Assume that the number of articles from each journal every year is the same, then IF will become the meaning of average citation

<sup>53</sup> counts per journal. From the definition of Bradford's Law, I can said that the core journal has IF 5 times higher than <sup>54</sup> the off-core journal.

The journal from the first section with the highest IF is *nature astronomy*  $(IF=11.518)^{[2]}$ , so I define that if the journal

which IF lower than 2.304 (11.518/5), then the journal is so called off-core journal.

57 The core journals and off-core journals are listed below.

58	(a) core journal(two year IF):
59	
60	$AJ(5.497)^{[3]}, ApJ(5.745)^{[4]}, nature astronomy(11.518), MNRAS(5.356)^{[5]}, PASA(5.067)^{[6]}, A\&A(5.636)^{[7]}, AAA(5.636)^{[7]}, AAA(5.636)^{[7]}, AAA(5.636)^{[7]}, $
	$(\mathbf{h}) = \mathbf{f} + \mathbf{f} $
61	(b) off-core journal(two year IF):
62	
63	New $Astronomy(1.058)^{[8]}$ , $Cosmic Research(0.480)^{[9]}$ , $Astronomy Letters(1.489)^{[10]}$ ,
64	
65	$Earth, Moon, and Planets(0.609)^{[11]}$

#### 4. DIFFERENCES BETWEEN CORE JOURNALS

I choose one recent paper for each core journal listed in Section 4(a) to compare the style of first page with each 67 other. The format of AJ and ApJ papers are almost the same, having the small full journal name on the upper-left 68 corner, and article website on the upper-right corner, so are A&A, MNRAS, PASA papers. Exception is that *nature* 69 papers have the larger journal name on the upper-left corner, and it is so clean that no redundant information other 70 than the journal name, article/letter mark. There is even no the published date, and statement about right. Other 71 differences are that, MNRAS papers have the largest front size of author name; nature papers have the largest front 72 size of the title; PASA papers use demarcation (above and below the title) to make the region of the title and other 73 object be separated; MNRAS papers have the special style that the title and author list are aligned on the left, but the 74 abstract below is aligned on the right. They all have the same format that the content (the part after introduction) 75 is in the form of two-column. 76

77

### 5. AN INTRODUCTION OF ONE PAPER

<sup>78</sup> I choose a paper from *nature LETTER*, which the title is *A galaxy lacking dark matter* (van Dokkum, P, 2018)<sup>[12]</sup>. <sup>79</sup> They found that the mass of dark matter halo does not always increase when the mass of observed objects increases <sup>80</sup> through analyzing the radial velocity of lots of the targets on the NGC1052-DF2. The velocity dispersion is less <sup>81</sup> than 10.5 kilometers per second, and the total mass of the galaxy within the radius of 7.6 kiloparsecs is less than <sup>82</sup>  $3.4 \times 10^8 M_{\odot}$ , which means that the mass of dark halo is 400 times less than the previous model, and the galaxy is so <sup>83</sup> called the ultra-diffuse galaxy.

66

# AASTEX v6.3.1 SAMPLE ARTICLE

84	6. OFF-CORE JOURNAL
85	The off-core journals are listed in 3(b). I chose a latest paper from <i>Cosmic Research</i> to see if the journal has been
86	subscribed by National Central University. I found that we have no access of the journal because I could not download
87	the PDF file from the official website of the <i>Cosmic Research</i> journal.
88	7. REFERENCE
89 90	<ol> <li>Nisonger, Thomas E. 2007. "Journals in the Core Collection." The Serials Librarian 51 (3-4):51-73. doi: 10.1300/J123v51n03_05.</li> </ol>
91	2. Website of nature astronomy; https://www.nature.com/natastron/
92	3. Website of IOP science; https://iopscience.iop.org/journal/1538-3881
93	4. Website of IOP science; https://iopscience.iop.org/journal/0004-637X
94	5. Website of MNRAS; https://academic.oup.com/mnras
95 96	6. Website of PASA; https://www.cambridge.org/core/journals/publications-of-the-astronomical-society-of-australia
97	7. Website of A&A https://www.aanda.org/
98	8. Website of <i>NewAstronomy</i> ; https://www.sciencedirect.com/journal/new-astronomy
99	9. Website of <i>CosmicResearch</i> ; https://www.springer.com/journal/10604
100	10. Website of AstronomyLetter; https://www.springer.com/journal/11443
101	11. Website of $Earth, Moon, and Planets;$ https://www.springer.com/journal/11038
102	12. van Dokkum, P., Danieli, S., Cohen, Y. et al. A galaxy lacking dark matter. Nature 555, 629–632 (2018).